

Survey Results

In the attachment you will find the evaluation results of the student evaluations for Digital Photography Activity.

The attachment provides information regarding the number of responses (n), the average class response for the course (av.), the median (md) and the standard deviation (dev) from the mean (average).



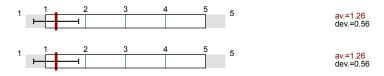
Matthew Rose

2203 -Spring2020 32065 - Digital Photography Activity (VCD 2361A-03 / SP20) Enrollment = 19 No. of responses = 13


Overall indicators

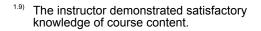
Global Index

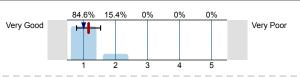
1. Student Evaluation



Survey Results



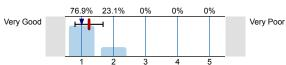




n=13 av.=1.15 md=1 dev.=0.38

n=13 av.=1.23 md=1 dev.=0.44

 $^{\rm 1.10)}$ The course fulfilled the catalog description.



Profile

Subunit: College of Environmental Design

Name of the instructor:

Matthew Rose

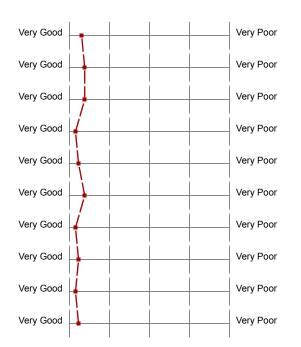
Name of the course: (Name of the survey)

Digital Photography Activity (VCD 2361A-03 / SP20)

Values used in the profile line: Mean

1. Student Evaluation

- 1.1) Objectives of the course were made clear at the beginning of the term.
- 1.2) Material was presented in a clear and organized manner.
- 1.3) Material was well clarified through explanation and / or relevant examples of demonstrations.
- 1.4) Questions were well handled.
- 1.5) There was adequate opportunity for classroom discussion.
- 1.6) Assignments were appropriate for course content.
- 1.7) Creative / critical thinking was an integral part of course content.
- 1.8) Assistance was given to students who had difficulties with course content.
- 1.9) The instructor demonstrated satisfactory knowledge of course content.
- ^{1.10)} The course fulfilled the catalog description.



n=13	av.=1.31 md=1.00 dev.=0.85
n=13	av.=1.38 md=1.00 dev.=0.87
n=13	av.=1.38 md=1.00 dev.=0.65
n=13	av.=1.15 md=1.00 dev.=0.38
n=13	av.=1.23 md=1.00 dev.=0.44
n=13	av.=1.38 md=1.00 dev.=0.65
n=13	av.=1.15 md=1.00 dev.=0.38
n=13	av.=1.23 md=1.00 dev.=0.60
n=13	av.=1.15 md=1.00 dev.=0.38

av.=1.23 md=1.00 dev.=0.44